

Smart Locks

Delivering a premium digital locking solution with flexible control and peace of mind.



Yale delivers a premium digital locking solution with flexible control and peace of mind. Your lock is controllable from anywhere in the world, when connected to a home automation hub!

Contents



- Unity Entrance Lock
 Unity Entrance Lock Fire Rated
- Smart Keypad
- Connect Bridge
- Installation Template
- Nexion Retrofit Kit

Page 2 / Page 8



Assure Lock® SL



Assure Lock®



Access Kit

Page 9

Page 11

Page 13



Access App

Network Modules

Page 15

Page 17

Unity Entrance Lock



Designed to suit the Australian market, the Unity Entrance Lock achieves patented digital deadlocking technology, locking both the internal and external handles of your lock.

Meeting Australian lock standards AS4145.2:2008, SL8 and D8, you can be sure that the Unity Entrance Lock meets your security needs.

Lock alert indications shows users the lock mode via a built in LED. The locks has three modes, Unlock (Green), Locked (Yellow) and Secure (Red).

Controllable by either the Yale Access App, key card or Yale Smart Keypad*, the Unity Entrance Lock provides you with a range of options to control your lock. The Yale Access App allows you to lock and unlock your door, grant access to others and keep track of visitor access, all via your smartphone. Grant users one time access, access for a set period of time or a date range, avoiding any lost keys or having your keys stolen or copied.

Using varying technologies including Bluetooth, Wi-Fi and GPS as well as the Yale Access App, the auto-unlock feature unlocks your door as you approach.

The **Yale Unity Nexion Retrofit Kit*** has been designed to offer the customers the option to upgrade the present Lockwood Nexion Mechanical and Nexion Keyless Entrance Locksets to a Yale Unity Entrance

Lock, including latch and 3 sizes of strike plates to cover 35-45mm thick jambs. With their metallic finish, the latch and strike plates ensure the clean and quality finish when the Nexion is replaced with the new Yale Unity Entrance Lock. The latch and strike plates are designed to accommodate Yale Unity's door position sensor.

The door position sensor checks the status of the door and tells you if your door is open or closed. Giving you the peace of mind your door is secure when locking up.

The Unity Entrance Lock can be upgraded with the **Yale Connect Bridge***. Allowing you to access your lock from wherever you are. Remote features include the ability to lock, unlock, manage user access and update lock settings. The Yale Connect Bridge enables 'Works with' ability, integrating into your Google, Samsung or Alexa smart home hubs. The Unity Entrance Lock is also Apple HomeKit compatible (see Lock Compatibility Table on p. 16 for details).

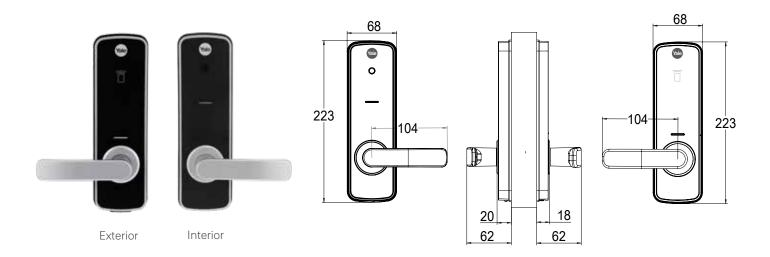
With the **Yale Smart Keypad*** you can lock and unlock your door via PIN codes.

The durable metal made **Yale Unity Installation Template*** is tradesman friendly, particularly where multiple or ongoing installations are required.

*Yale Connect Bridge, Yale Smart Keypad, Yale Unity Nexion Retrofit Kit and Yale Unity Installation Template sold separately.

NOTE: Yale Unity Nexion Retrofit Kit not suitable for use on fire door applications.

Unity Entrance Lock



Description	Part Number
Yale Unity Entrance Lock Silver	YUR/DEL/1/SIL
Yale Unity Entrance Lock With Connect Bridge	YUR/DEL/BDG/SIL
Yale Unity Entrance Lock Silver with Connect Bridge and Keypad	YUR/DEL/KIT/SIL
Yale Unity Entrance Lock Silver with Smart Keypad	YUR/DEL/KP/SIL
Yale Contactless Key Tag	YDKEYTAG
Yale Unity Installation Template	YUR/TEMPLATE
Yale Unity Nexion Retrofit Kit	YUR/NX/KIT

Technical Specifications	
Australian Standard	AS4145.2.2018, SL8 Security, D8 Durability, AS1530.8.1-2007 and BAL-40 Bush Fire Level
Compliance	Regulatory Compliance Mark (RCM) for Australia and New Zealand
LockType	530 Latch
Door Thickness	35-60mm
Backset	60-70mm backset (70mm latch sold separately – Y530-2SC)
Finish	Silver powdercoat with black nylon
RFID	2 x Contactless Key Cards
Power	4 x AA Alkaline batteries
Battery Life on lock	approximately 12 months
Low Battery Warning	20%
Volume Settings	Mute, Low, High
Operating Temperature	-25-70°C
Humidity	0-95%
IP Rating	IP54
Use	Entry doors. Not for use on doors where the internal escutcheon is exposed to outside elements. Eg: Outdoor gate

Features & Specifications

- Digital deadlocking
- Certified to SL8 (Security) & to D8 (Durability) Australian Lock Standard (AS4145.2:2008)
- Certified to BAL-40 Bushfire Level (AS1530.8.1-2007)
- Fits standard doors 35mm- 60mm thick
- 60-70mm backset latch compatible
- Total control via App
- Auto unlock
- Tailor user access
- Lock alert
- 24/7 Lock Activity trails
- Door Position Sensor
- 100% keyfree







Unity Entrance Lock Fire Rated

Features and Specifications

- Successfully tested for 2 hours on fire door assemblies in accordance with Australian Standard AS1905.1-2015 Fire Resistant Door sets
- Secure Mode disabled for Fire Door Applications
- Ready to Install out of the box. No need to install an additional fire kit to the door or make any adjustments to the Unity Entrance lock door preparation
- Total Control via Yale Access App allows you to lock and unlock your door, grant access to others and keep track of visitor
- Auto unlock your door as you walk up without the need to take out your phone. The door position sensor tells you if your door is open or closed
- Tailor User Access with Yale Access App,
 Yale Key Tags or upgrade with the Yale Smart
 Keypad to access your lock
- 100% key free. No cylinder means no lost keys and no pick and bump break-ins









Description	Part Number
Yale Unity Entrance Lock Fire Rated Silver	YUR/DEL/FR/SIL
Yale Unity Entrance Lock Fire Rated Silver with Connect Bridge	YUR/DEL/FR/BDG/SIL
Yale Unity Entrance Lock Fire Rated Silver with Smart Keypad	YUR/DEL/FR/KP/SIL
Yale Unity Entrance Lock Fire Rated Silver with Connect Bridge and Smart Keypad	YUR/DEL/FR/KIT/SIL

NOTE: The Yale Unity Installation template and Yale Unity door sensor and magnet are also compatible with Unity Entrance Lock Fire Rated.

Technical Specifications	
Australian Standard	AS4145.2.2018 SL8 Security D8 Durability AS1530.8.1 2018 BAL-40 Bush Fire Level AS1905.1.2015 Fire Resistant Door sets
Compliance	Regulatory Compliance Mark (RCM) for Australia and New Zealand
Lock Type	530 Latch
Door Thickness	35-60mm
Backset	60-70mm backset (70mm latch sold separately – Y530-2SC)
Finish	Silver powdercoat with black nylon
RFID	2 x Contactless Key Cards
Power	4 x AA Alkaline batteries
Battery Life on lock	approximately 12 months
Low Battery Warning	20%
Volume Settings	Mute, Low, High
Operating Temperature	-25-70°C
Humidity	0-95%
IP Rating	IP54
Use	Entry doors. Not for use on doors where the internal escutcheon is exposed to outside elements. Eg: Outdoor gate

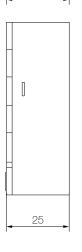
Unity Series Accessory - Smart Keypad



Features and Specifications

- Compatible with Yale Unity Series
- Connects to your Yale Access app to tell you who comes and goes
- 220 PIN codes
- One touch locking
- Hassel free installation. No hard wiring

1	2	
3	4	
5	6	74
7	8	
9	0	
Ya	ale	
		·
	-	
2	5	



Description	Part Number
Yale Smart Keypad	05/301000/BL

*Compatible with Yale Unity Series

Technical Specifications	
Compliance	Regulatory Compliance Mark (RCM) for Australia and New Zealand
Communication	Bluetooth V4.2
Dimensions	73.6h x 25w x 25d mm
Power	2 x AAA alkaline batteries
Battery Life	Estimated 3 months
Operating Temperature	-17-50°C
Operating Humidity	0-90%
Finish	Black nylon plastic
Number of key codes	220 PIN codes

Unity Series Accessory - Connect Bridge



Yale Connect Bridge allows you to access your lock from wherever you are. Allowing you to lock and unlock, change PIN codes and lock settings remotely. Giving you total control over your lock, via the Yale Access app, you are able to lock and unlock your door, grant access to others and keep track of visitor access. Integrating the bridge into your home automation system, users have the ability to create scenes such as turn your lights on when your door unlocks.

The Yale Connect Bridge enables voice assistant and 'Works with' ability, integrating into your Google, Samsung or Alexa smart home devices.

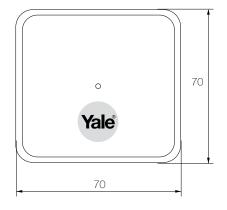




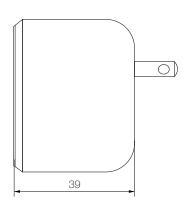




- Remote operation of your lock
- Enables smart home connectivity with Google Home, Amazon Alexa, Samsung SmartThings

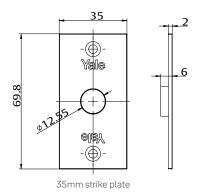


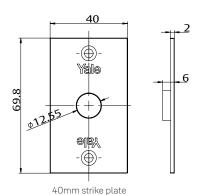
Description	Part Number
Yale Connect Bridge	YAL-AC02-ANZ
*Compatible with Yale Unity Series	

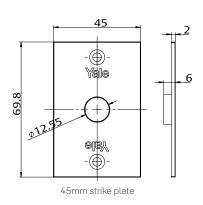


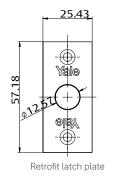
Regulatory Compliance Mark (RCM) for Australia
Compliance and New Zealand
Communication Wi-Fi 2.4GHz & Bluetooth V4.2
Dimensions 70h x 70w x 39d mm
Power 100 - 240V AC, 50/60Hz
Plug Type I plug
Operating Temperature 0-40°C
Operating Humidity 10-85%
Finish White nylon plastic

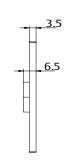
Unity Series Accessory -Yale Unity Nexion Retrofit Kit











The Yale Unity Nexion Retrofit Kit has been designed to offer the customers the option to upgrade the present Lockwood Nexion Mechanical and Nexion Keyless Entrance Locksets to a Yale Unity Entrance Lock. The Kit includes:

- Retrofit latch plate
- Retrofit strike plates
 (3 sizes, covering 35-45mm thick jambs)
- Latch and strike plate screw set

With their metallic finish, the latch and strike plates ensure a clean and quality finish when the Nexion is replaced with the new Yale Unity Entrance Lock. The latch and strike plates are designed to support the door position sensor and magnet, door position sensing is one of the features of the Yale Unity Entrance Lock. The three different strike plate sizes included in the Retrofit Kit provides the option to cater to multiple type of jamb thickness (35-45mm).

*Retrofit Kit not suitable for use on fire door applications.

Description	Part Number
Yale Unity Nexion Retrofit Kit	YUR/NX/KIT

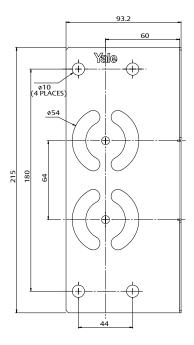


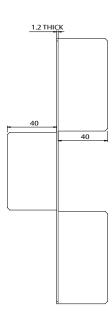
Unity Series Accessory - Unity Entrance Lock Installation Template




This durable metal template is tradesman friendly, particularly useful where multiple or ongoing installations are required.

Description	Part Number
Yale Unity Installation Template	YUR/TEMPLATE





Assure Lock® SL



Never worry about carrying around or losing your house keys again, simply lock and unlock your door with the sleek touchscreen keypad. Create unique PIN codes to share with your family and friends for ultimate convenience. The Assure Lock SL can be upgraded with a Yale Module to integrate seamlessly with your home automation or alarm system.

This sleek and modern touchscreen deadbolt allows homeowners to enjoy the convenience of 100% key free unlocking.

You'll never have to carry your keys again. Create unique PIN codes for friends and family and remove codes whenever you need to.

Works with your Smart Home

The Assure Lock SL can be upgraded with a Yale Module (Yale Access, Z-Wave Plus*and ZigBee*) to integrate into most home automation systems so that you can control and monitor the lock from anywhere in the world.

*Modules are sold separately

Features & Specifications

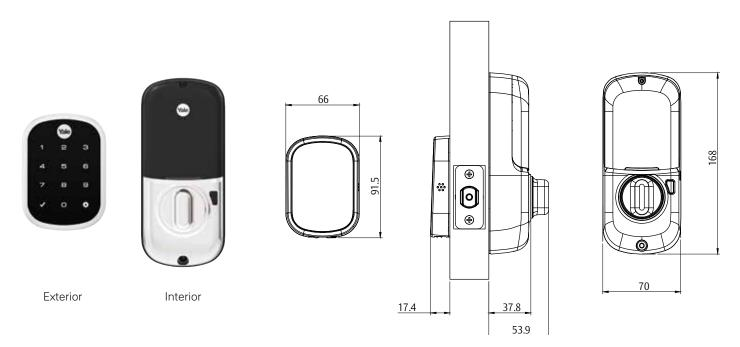
- Simple installation
- Create up to 25 unique PIN codes
- Keyless entry
- Suits a standard 54mm timber door preparation
- Adjustable 60-70mm backset
- 4 x AA Alkaline Batteries
- 9V battery backup
- Home automation integration capabilities with Yale Network Module
- Available in Satin Chrome finish







Assure Lock® SL





Description	Part Number
Yale Assure Lock SL Satin Chrome	YRD256NRSC
Yale Assure Lock SL Matt Black	YRD256NRMBK

Assure Lock® Keyed



Lock and unlock your home without the hassle of keys. Create unique PIN codes to share with your family and friends for ultimate convenience.

Including a backlit touch screen keypad, users have the option of entering a PIN code to unlock the door.

An automatic re-lock function is available so that when the latch is retracted, the lock will automatically lock after a specified period of time.

The Yale Assure Lock digital deadbolt can be upgraded with a Yale module (Yale Access, Z-Wave Plus* and ZigBee*) to seamlessly integrate into most home automation and alarm systems.

*Modules are sold separately

Features & Specifications

- Simple installation
- Create up to 25 Unique PIN codes
- C4 key override
- Suits a standard 54mm timber door preparation
- Adjustable 60-70mm backset
- 4 x AA Alkaline Batteries



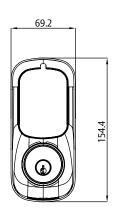


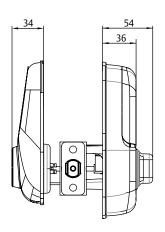


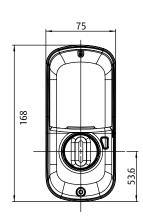
Assure Lock® Keyed











Exterior

Interior

Description	Part Number
Yale Assure keyed electronic digital deadbolt satin chrome	YRD226NRSC

Yale Access Kit











The Yale Access Kit allows users with an Assure series lock to utilise the functions and features of the Yale Access App. In four simple steps, you will be able to access new features within minutes;

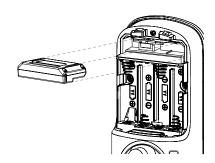
- **Step 1:** Install the Yale Access Module into the back of an Assure Lock
- Step 2: Install the door sense to your door jam
- **Step 3:** Plug in the Yale Connect Bridge to your power socket
- Step 4: Download the Yale Assure App.

The Yale Access Kit enables features such as 24/7 lock activity, auto unlock, auto lock and remote access. Yale's door position sensor checks the status of the door and tells you if your door is securely closed and locked. This avoids inadvertently locking your door whilst the door is open.

Suitable for Assure series locks, this is a quick and simple solution to the first of your smart home devices or add to an existing solution.

Features and Specifications

- Total control via the App
- Remote access
- Auto unlock/lock
- Door position sensor
- Voice assistant compatible
- Tailor user access
- 24/7 Lock Activity trails

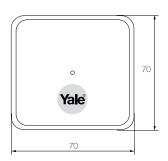


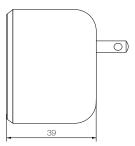
Supported on Assure Lock Range:

Yale Access Kit




Description	Part Number
Yale Access Kit with Connect Bridge and Module	YD-ACCESSKIT
*Compatible with Yale Assure series	





Ø © IC





Technical Specifications	
Compliance	Regulatory Compliance Mark (RCM) for Australia and New Zealand
Communication	Wi-Fi 2.4GHz & Bluetooth V4.2
Dimensions	70h x 70w x 39d mm
Power	100 - 240V AC, 50/60Hz
Plug Type	I plug
Operating Temperature	0-40°C
Operating Humidity	10-85%
Finish	White nylon plastic

Yale Access App













Yale Access is Yale's global digital locking solution for the residential market. Yale smart locks can now be controlled through the use of the Yale Access App, giving you total control over your lock. You are able to lock and unlock your door, grant access to others and keep track of visitor access all via your mobile device.

With 24/7 lock activity, you can see who and when people accessed your lock. Using varying technologies including Bluetooth, Wi-Fi and GPS as well as the Yale Access App, the auto unlock function unlocks your door as you approach.

Yale's door position sensor checks the status of the door and tells you if your door is securely closed and locked. This avoids inadvertently locking your door whilst the door is open.

With a Yale lock connected to the Yale Connect Bridge* you are able to lock and unlock your door from wherever you are. You can change PIN codes and lock settings remotely. Integrating the bridge into your home automation system, users have the ability to create scenes such as turn your lights on when your door unlocks.

The Yale Connect Bridge also enables voice assistant and 'Works with' ability, integrating into your Google, Samsung or Alexa smart home devices.

When connecting the Yale Smart Keypad* to your lock, you are able to lock and unlock your door via the keypad. Connected via Bluetooth to the lock, you can create unique entry codes to unlock your lock without a traditional key or phone. The Keypad is easy to mount outside your door without the need to hard wire.

Yale Access App is a seamless and simple method of controlling and monitoring your lock, continuing to provide you piece of mind and a feeling of security.

*Product Sold Separately

Features and Specifications

- Total control via the App
- Remote access
- Auto unlock/lock
- Door position sensor
- Voice assistant compatible
- Tailor user access
- 24/7 Lock Activity trails

Lock Compatibility

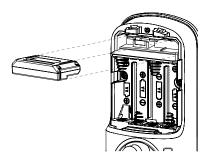


	Assure/Assure SL	Assure/Assure SL + Access Module	Assure/Assure SL + Access module + Bridge	Unity	Unity + Bridge	Unity + Bridge + Keypad
Local Access via Bluetooth		✓	✓	\checkmark	\checkmark	\checkmark
Remote Access			\checkmark		\checkmark	\checkmark
Digital Deadlocking				\checkmark	\checkmark	\checkmark
Total Control via App		✓	✓	\checkmark	\checkmark	✓
Auto-Unlock / Auto-Lock		\checkmark	\checkmark	\checkmark	\checkmark	\checkmark
Audit Trails		\checkmark	\checkmark	\checkmark	\checkmark	\checkmark
Open with Keycodes	\checkmark	\checkmark	\checkmark			\checkmark
DoorSense/DPS		\checkmark	✓	\checkmark	\checkmark	\checkmark
Works with Apple HomeKit		\checkmark	\checkmark	\checkmark	\checkmark	\checkmark
Works with Amazon Alexa			✓		✓	\checkmark
Works with Google Assistant			✓		\checkmark	\checkmark
Works with Samsung SmartThings			✓		✓	✓

Network Modules



The Yale ZigBee, Z-Wave Network Modules seamlessly integrate into most home automation and alarm systems.



Supported on the Yale Assure Lock Series.





Yale ZigBee & Z-Wave Network Module Features

- Lose Your Keys Forget carrying around keys; lock and unlock your home with your smartphone.*
- Remote Access Control With the Yale ZigBee or Z-Wave Network Module control your Assure Lock from anywhere via your Home Automation Hub.*

^{*}Requires compatible ZigBee or Z-Wave Home Automation Hub (sold separately). Features may vary based on Hub software.

Description	Part Number
Yale ZigBee Network Module	YRD-ZBM-1
Yale Z-Wave Network Module	YRD-ZWM-1



Yale delivers a premium digital locking solution with flexible control and peace of mind. Your lock is controllable from anywhere in the world, when connected to a home automation hub!

At 180 years strong, Yale is a leading security brand that protects the people, places and things we love most. It secures millions of homes and businesses worldwide with its innovative mechanical locks, safes and smart locks for front doors, interior doors, cabinets, package deliveries and more. Yale is part of the ASSA ABLOY Group, the global leader in access solutions. Every day, we help billions of people experience a more open world. For more information, visit www.yalehome.com.au



ASSA ABLOY Australia Head Office

ASSA ABLOY Australia Pty Limited 235 Huntingdale Road, Oakleigh Victoria, 3166 Australia

1300 LOCK UP (1300 562 587) customerservice.au@assaabloy.com assaabloyopeningsolutions.com.au

Disclaimer

Whilst every effort has been made to ensure that the information (including product images and drawings) contained in this brochure is accurate at the time of publication, ASSA ABLOY Australia Pty Limited ("ASSA ABLOY") recommends that you consult ASSA ABLOY or its agents prior to placing an order to ascertain current information on specific products, as ASSA ABLOY reserves the right to make changes without notice. ASSA ABLOY will not be liable for any injury, loss or damage whatsoever, arising from any errors or omissions in the information contained in the brochure or arising from the use or application of the information contained herein. © 2022 copyright by ASSA ABLOY All rights reserved ASSA ABLOY Australia Pty Limited ABN 90 086 451 907 © 2022_01 | MC12888

